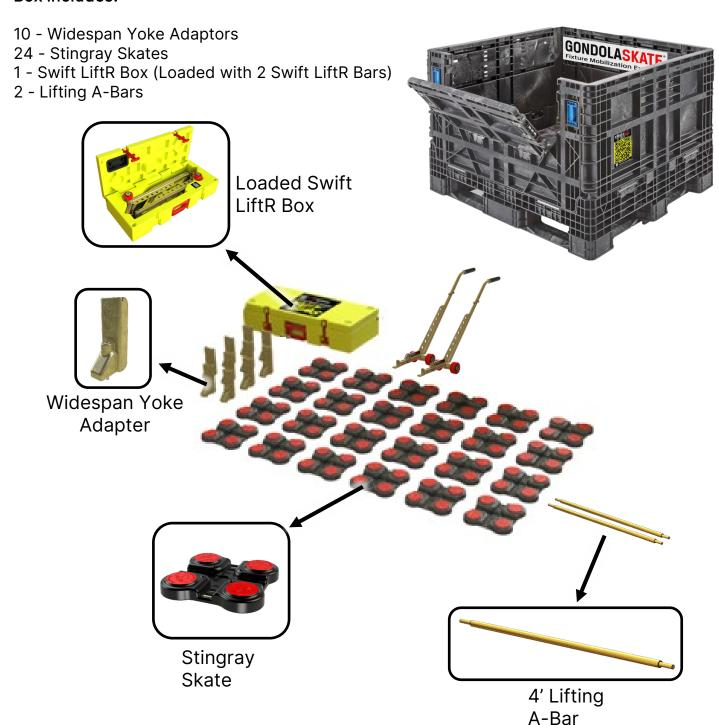




Falcon II® Tractor Supply Program

Tractor Supply Co. Gaylord Contents


Box Includes:









Gaylord packing instructions



Lay a layer of 12
Stingray skates in bottom of container.
Leave space and insert
Widespan Yokes as pictured.



2. Put another layer of **12 Stingray skates** on top of first layer of skates. Lay **2 A-Bar lift bars** on top of this second layer.



3. Put 1 loaded **Swift LiftR Box** on top of all contents



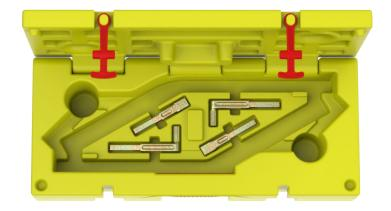


Swift LiftR® Box Contents and Packing Instructions

Swift LiftR® Box Contents

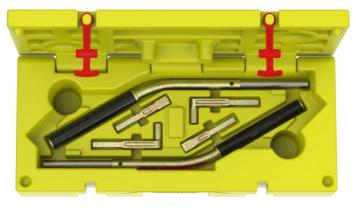
Box Includes:

- 2 Swift LiftR handle assemblies
- 2 Swift LiftR lower assemblies
- 2 Chisel tip adapter
- 2 90° adapters

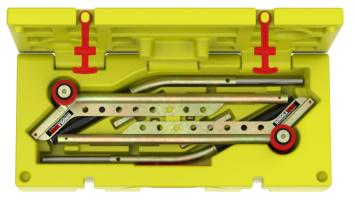




1. Insert 2 Chisel adapters and 2 90° adapters into respective slots



2. Insert **2 Swift LiftR** handles as pictured



3. Insert **2 Swift LiftR lower assemblies** as pictured.